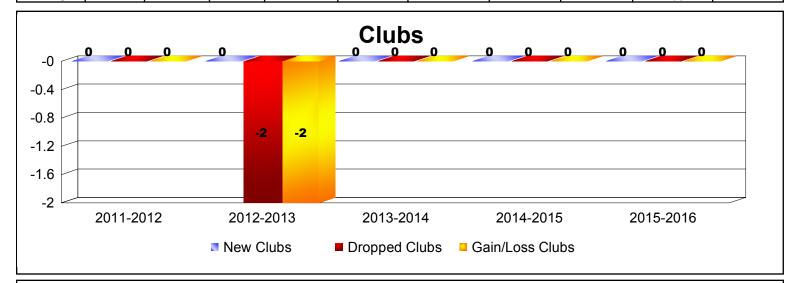
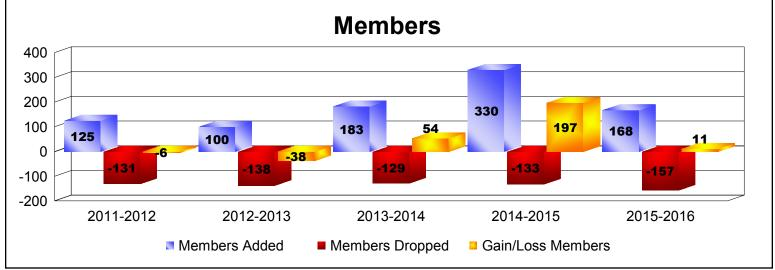
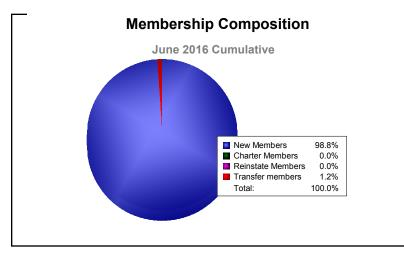
District 332 E

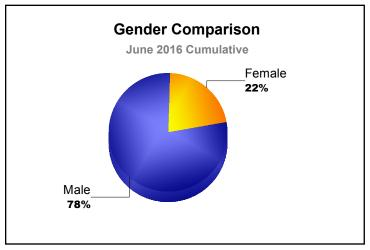
As of June 2016 Cumulative

Year	New Clubs	Dropped Clubs	Gain/ Loss Clubs	New Members	Charter Members	Reinstate Members	Transfer Members	Total Member Added	Total Members Dropped	Gain/ Loss Members
2011-2012	0	0	0	124	0	1	0	125	-131	-6
2012-2013	0	-2	-2	98	0	2	0	100	-138	-38
2013-2014	0	0	0	179	0	3	1	183	-129	54
2014-2015	0	0	0	327	0	3	0	330	-133	197
2015-2016	0	0	0	166	0	0	2	168	-157	11
Average	0	0	0	179	0	2	1	181	-138	44









MBR0065 Page 1 of 1 9/15/2016 10:43:46AM